
ASSEMBLY INSTRUCTIONS

Item No: 290202-2802/2817/2804& 290202-2817SP Description: SLAT BACK SIDE CHAIR-LANCASTER

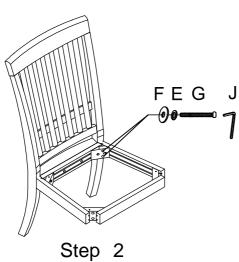
Thank you for purchasing this quality product. Be sure to check all packing material carefully for small parts that may have come loose inside the carton during shipment.

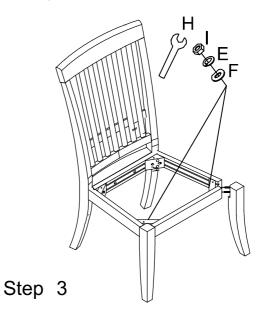


PARTS LIST:						
No.	Description	Sketch	Quantity			
А	Chair back		1PC			
В	Front Legs		2PCS			
С	Seat Frame & Cushion	\bigcirc	1PC			

HARDWARE LIST:						
No.	Description	Sketch	Size	Quantity		
D	Bolt		$\frac{5}{16}$ " x $1\frac{3}{4}$ "	2PCS		
Е	Lock washer	•	<u>5</u> " 16"	10PCS		
F	Flat washer	0	<u>5</u> " 16	10PCS		
G	Bolt	0	5/16" x 3 ½"	4PCS		
Н	Spanner	<u></u>	13mm	1PC		
I	Nut	9	<u>5</u> " 16	4PC		
J	Allen Wrench		5mm	1PC		
K	Straight allen wrench		5mm	1PC		

Note: Straight Allen Wrench (K) is for use with a power drill.





MADE IN CHINA